WIZEYEMBN BUSINESS NOW

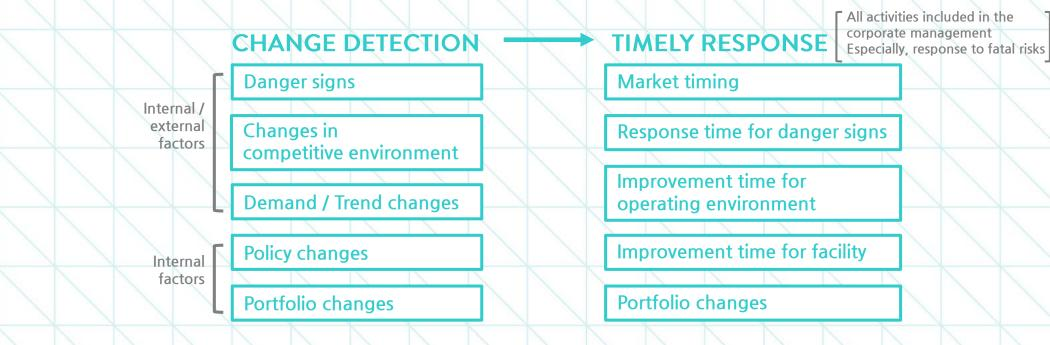


01. TIME FOR CHANGE

"Why do business impacting incidents happen so unexpectedly?"

Why is getting a good perspective of business implications caused by changes so difficult?

When is the 'right time' to act?



WIZEYE[™] BN

Only if there are ways to instantly see any symptoms, it will be possible to set counter measures … However, placing the right resource into the right place is not easy as it sounds.

How much of resources and where to ?? !!

Resource Management

Size and competitiveness of HR input

Investment Plan and Scale

Utilization and productivity of facility

Investment Object

Role of HR input

Positioning

Products

WIZEYE[™] BN



"Once things slips out of the sight •••

Money is leaking … Inventory is piling up… Customers are leaving …

Employees are quitting...



wizeye

B



If you can see signs of any business risks early-on & be able to find root causes, setting successful counter measures should not be difficult.

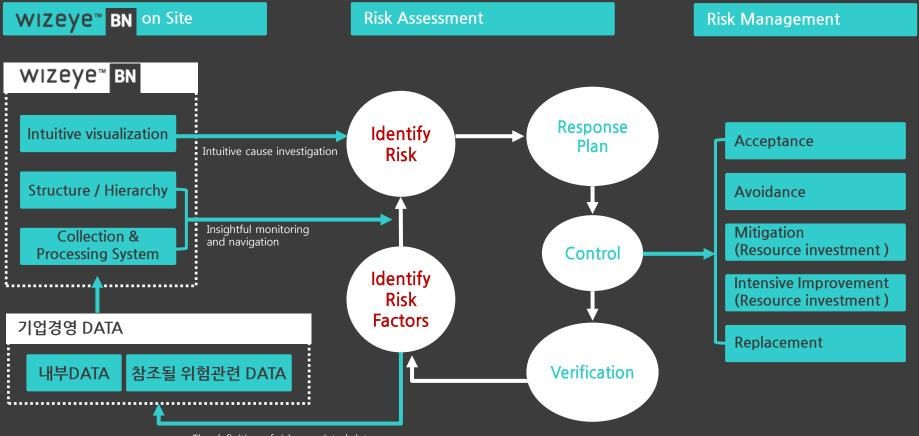
wizeye[™] BN

02. PLATFORM APPROACH



BusinessNow Key Point

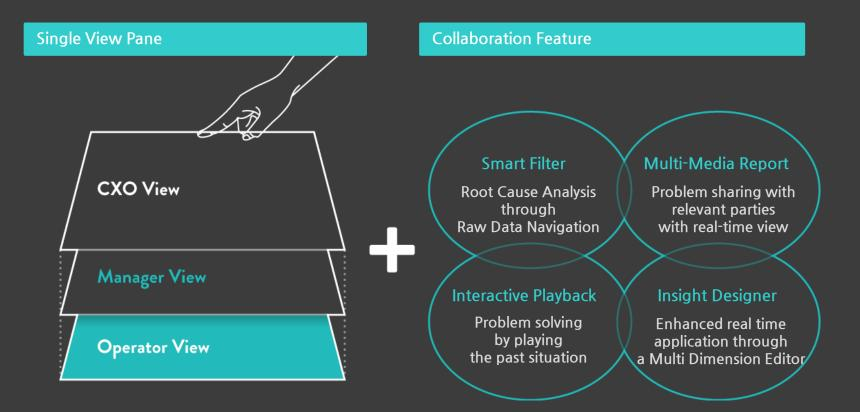
WIZEYE collects and analyzes the information related to the risk we identified and provides us the Insight, which will intuitively know the causes and signs.



The definition of risk associated data

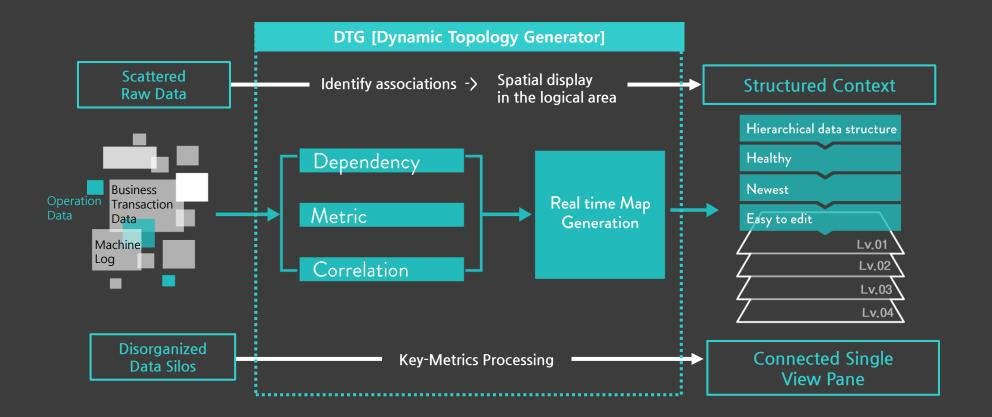
Visualization

The efficiency of collaboration will be improved dramatically, by communicating from your organization's management to field representatives via a Single Pane View.



Hierarchical Structure

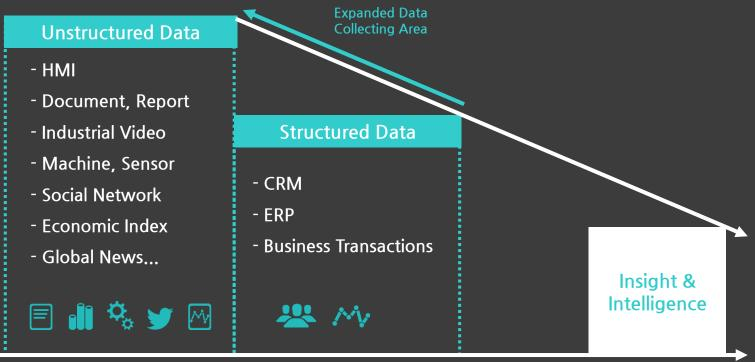
WIZEYE's Dynamic Topology Generator (DTG) provides a single, unified UX that can identify a Business Context by connecting the scattered data.



wızeye™ <mark>BN</mark>

Expanded Data Collecting Area

Have you thrown away the data for ease of analysis? Then, you've been throwing away the real value of data.



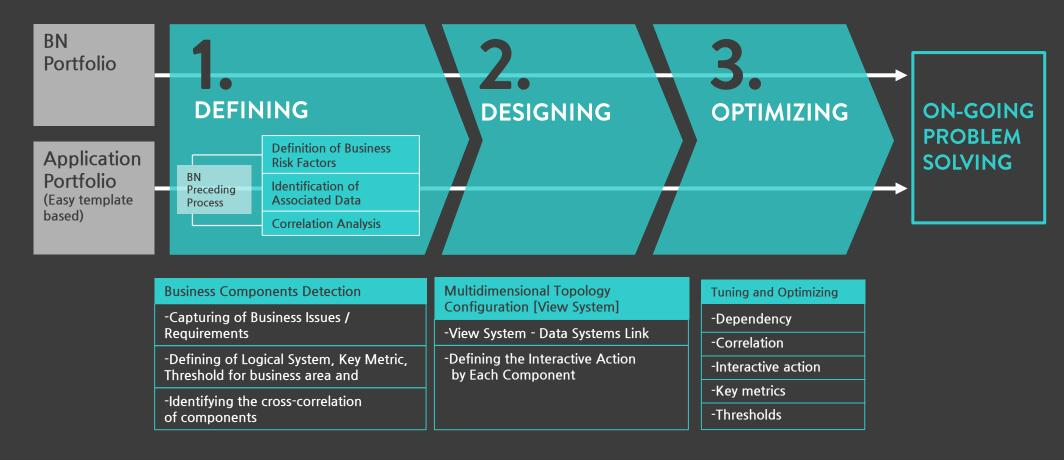
WIZEYE Visualization Value

03. IMPLEMENTATION METHODOLOGY



BusinessNow Implementation Methodology

WIZEYE's Implementation Methodology, [Draw & Run] is the template-based approach implemented through the World Best Practice. It accelerates the real-time collaboration among departments by demonstrating the relationship between the Application Portfolio and Service Portfolio on the multidimensional space immediately.



04. BUSINESS DEMO

